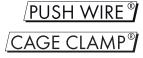
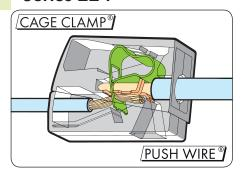
Lighting and "Service" Connectors Series 224





Installation side 1.0 – 2.5 mm ² "s" Lighting side 0.5 – 2.5 mm ² "s+f-st" 400 V/4 kV/2**; I _N 24A	AWG 14 - 12 AWG 20 - 16 300 V,20 A	Installation side 2 x 1.0 - 2.5 mm ² "s" Lighting side 0.5 - 2.5 mm ² "s+f-st" 400 V/4 kV/2**; I _N 24 A	AWG 20 - 16
A Ammavala		Annuavala	



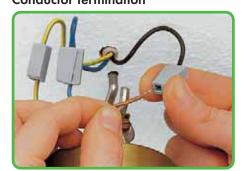




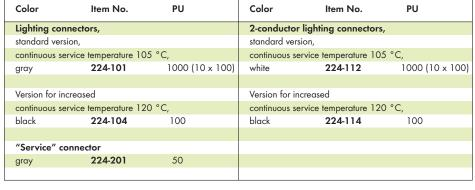
Strip conductor to 9 - 11 mm / 0.39 in.

Conductor termination

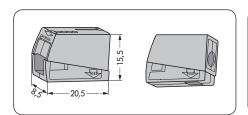
Stripped length

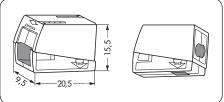


Lighting side terminations: Press button fully and insert stripped conductor into square entry and release.



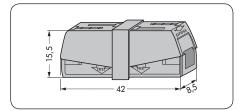
Dimensions (in mm) and handling







Installation side terminations: Insert stripped solid conductor into entry and push until it hits the stop.





Testing through separate test slot.

CAGE CLAMP $\!\!^{\otimes}$ clamps the following copper conductors:













The PUSH WIRE® connection clamps the following copper conductors:



1 Approvals are available online at: www.wago.com.